

22-23 Climate Survey for Parents/Guardians

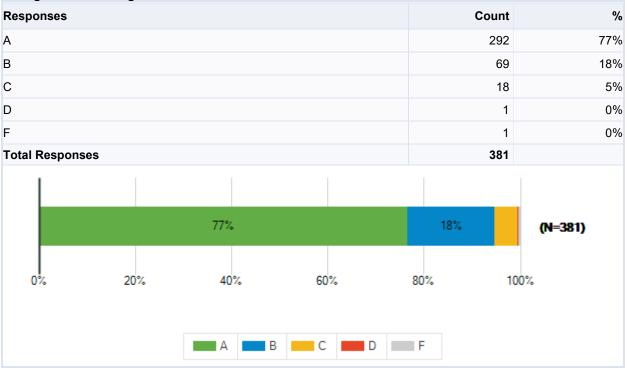
Survey Results

Hubenak Elementary

Lamar Consolidated ISD February 1 - 22, 2023



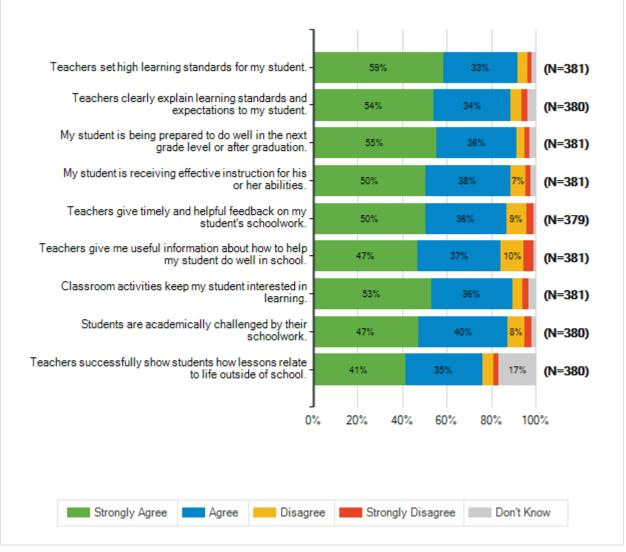
Students receive grades of A, B, C, D or F to report the quality of their work. What grade would you give the overall quality of the education at your student's school? On this scale, A represents outstanding, C is average and F is failing.



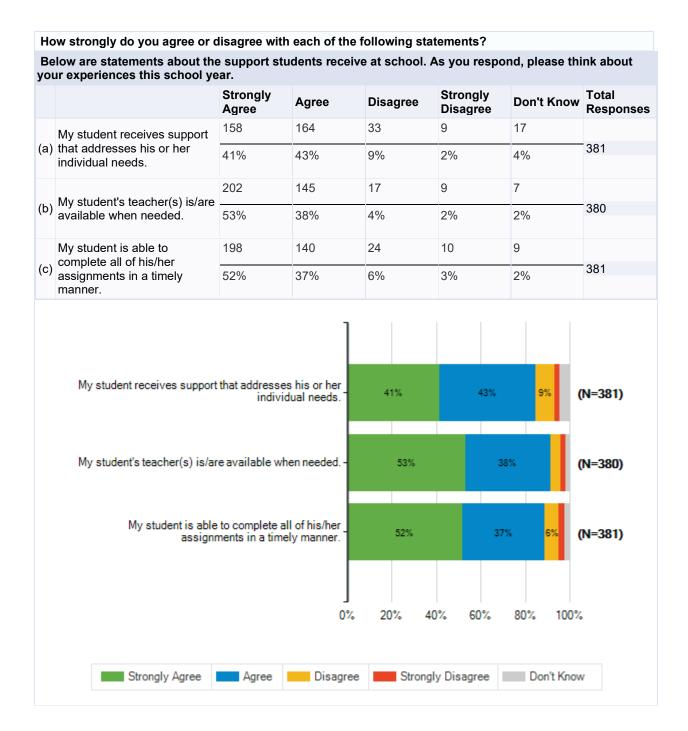
How strongly do you agree or disagree with each of the following statements?

Below are statements about the quality of education your student receives at this school. As you respond, please think about your experiences this school year.

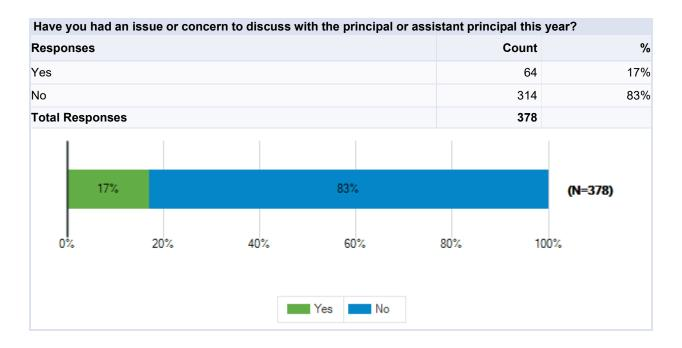
		Strongly Agree	Agree	Disagree	Strongly Disagree	Don't Know	Total Responses
	Teachers set high learning	223	126	17	8	7	
(a)	standards for my student.	59%	33%	4%	2%	2%	381
	Teachers clearly explain	206	131	18	11	14	
(b)	learning standards and expectations to my student.	54%	34%	5%	3%	4%	380
	My student is being prepared	211	137	13	10	10	
(c)	to do well in the next grade level or after graduation.	55%	36%	3%	3%	3%	381
	My student is receiving	192	146	25	9	9	
(d)	effective instruction for his or ner abilities.	50%	38%	7%	2%	2%	381
	Teachers give timely and	191	138	34	12	4	
(e)	helpful feedback on my student's schoolwork.	50%	36%	9%	3%	1%	379
	Teachers give me useful	179	142	39	17	4	
(f)	information about how to help my student do well in school.	47%	37%	10%	4%	1%	381
	Classroom activities keep my	202	139	18	9	13	
(g)	student interested in learning.	53%	36%	5%	2%	3%	381
	Students are academically	180	152	29	12	7	
(h)	challenged by their schoolwork.	47%	40%	8%	3%	2%	380
	Teachers successfully show	157	132	19	9	63	
(i)	students how lessons relate to life outside of school.	41%	35%	5%	2%	17%	380



		Strongly Agree	Agree	Disagree	Strongly Disagree	Don't Know	Total Responses
	There is a teacher, counselor, or other staff member to	197	152	4	10	18	
a)	whom my student can go to for help with a school problem.	52%	40%	1%	3%	5%	381
	There is a teacher, counselor, or other staff member to	180	136	11	8	46	
b)	whom my student can go to for help with a personal problem. Students receive the support	47%	36%	3%	2%	12%	381
	Students receive the support they need to prepare for the	172	149	17	7	36	
c)	next grade level/life after high school.	45%	39%	4%	2%	9%	381
	This school offers students a	104	131	57	17	72	004
a)	variety of extracurricular activities.	27%	34%	15%	4%	19%	381
	There is a teacher, counsel to whom my student can go There is a teacher, counsel	to for help wi	th a school - problem.	52%	40	^{7%}	N=381)
	to whom my student can go to			47%	36%	12% (N=381)
	Students receive the suppor the next grade le	t they need to vel/life after h	prepare for igh school.	45%	39%	9% (N=381)
	This school of	ffers students extracurricula	a variety of aractivities.	27%	34% 159	6 19% (N=381)
			0%	20% 4	0% 60%	80% 100%	



		Strongly Agree	Agree	Disagree	Strongly Disagree	Don't Know	Total Responses
	The principal and assistant principal(s) make decisions	244	103	9	12	13	
a)	that are in the best interests of all students.	64%	27%	2%	3%	3%	381
	The principal and assistant principal(s) clearly	254	103	5	10	9	
))	communicate the school's goals for the upcoming school year.	67%	27%	1%	3%	2%	381
	The principal and assistant principal(s) are visible on	286	70	1	10	14	
c)	campus throughout the school day.	75%	18%	0%	3%	4%	381
	The principal and assistant	291	77	0	8	4	
1)	principal(s) are visible at school events.	77%	20%	0%	2%	1%	380
	decisions that are	in the best int	erests of all - students.	64%		27%	N=381)
	decisions that are The principal and ass		students.	64%		27%	N=381)
	communicate the school		e upcoming - chool year.	67%		27%	N=381)
	The principal and assista on campus th			75	%	18%	N=381)
	The principal and assista) are visible lool events.	77	7%	20%	N=380)
			0%	20% 4	0% 60%	80% 100%	

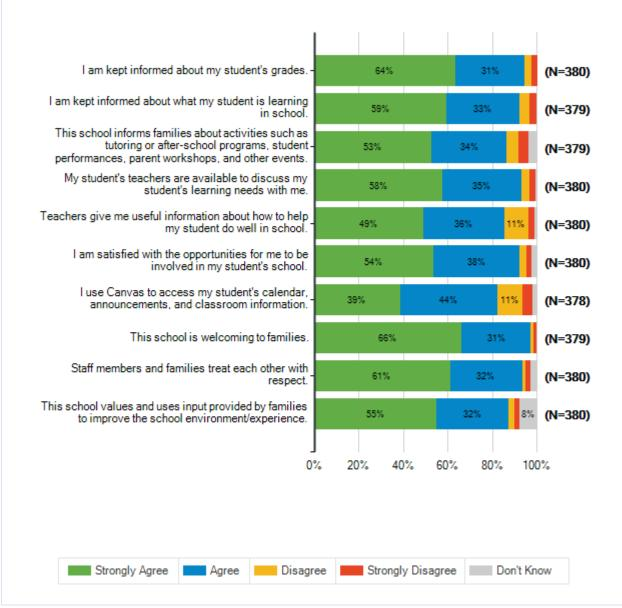


W	nen you have had an issue o	r concern to	o discuss wit	h a school ad	ministrator		
		Strongly Agree	Agree	Disagree	Strongly Disagree	Don't Know	Total Responses
	ha ar aha waa ayailahla ta	41	17	2	3	1	
(a)	he or she was available to talk to you.	64%	27%	3%	5%	2%	64
	he or she was courteous	42	16	3	3	0	
b)	and listened to your concerns.	66%	25%	5%	5%	0%	64
	he or she responded to	42	16	3	3	0	
(c)	your concerns in a professional manner.	66%	25%	5%	5%	0%	64
	he or the reactived your	33	18	6	6	1	
(d)	he or she resolved your concerns.	52%	28%	9%	9%	2%	64
	не от эте и		i laine to you.	04%		2778	N-04)
	he or she wa	as available to	o talk to you	64%		27%	N=64)
	he or she was court	teous and liste	ened to your _ concerns.	66%		25% (N=64)
	h	4-44					
	he or she respon	professio	nal manner.	66%		25%	N=64)
	he or sh	e resolved you	ur concerns	52%	28%	9% 9% (N=64)
] 0%	20% 4	40% 60%	80% 100%	

How strongly do you agree or disagree with each of the following statements?

Below are statements about the relationship between you and your student's school. As you respond, please think about your experiences this school year.

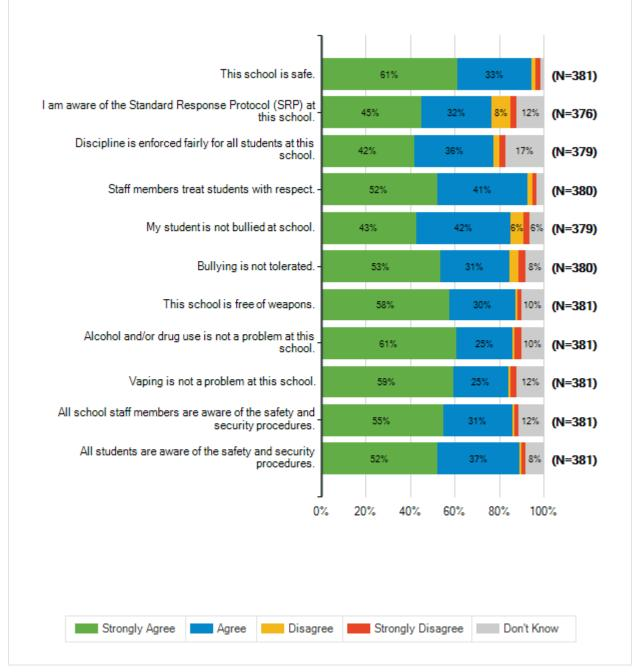
		Strongly Agree	Agree	Disagree	Strongly Disagree	Don't Know	Total Responses
	I am kept informed about my	242	117	12	9	0	
(a)	student's grades.	64%	31%	3%	2%	0%	380
	I am kept informed about	225	124	17	12	1	
b)	what my student is learning in school.	59%	33%	4%	3%	0%	379
	This school informs families about activities such as tutoring or after-school	200	128	19	17	15	
(c)	programs, student performances, parent workshops, and other events.	53%	34%	5%	4%	4%	379
	My student's teachers are	219	134	15	9	3	
(d)	available to discuss my student's learning needs with me.	58%	35%	4%	2%	1%	380
	Teachers give me useful) information about how to help my student do well in school.	187	137	41	11	4	
(e)		49%	36%	11%	3%	1%	380
	I am satisfied with the	204	146	12	9	9	
(f)	opportunities for me to be involved in my student's school.	54%	38%	3%	2%	2%	380
	I use Canvas to access my	146	165	43	17	7	
(g)	student's calendar, announcements, and classroom information.	39%	44%	11%	4%	2%	378
	This asked is unleasing to	251	118	4	5	1	
(h)	This school is welcoming to families.	66%	31%	1%	1%	0%	379
	o	232	123	6	8	11	
(i)	Staff members and families treat each other with respect.	61%	32%	2%	2%	3%	380
	This school values and uses input provided by families to	209	122	11	9	29	
(j)	improve the school environment/experience.	55%	32%	3%	2%	8%	380



How strongly do you agree or disagree with each of the following statements?

Below are statements related to safety and behavior. As you respond, please think about your experiences this school year.

		Strongly Agree	Agree	Disagree	Strongly Disagree	Don't Know	Total Responses
		233	127	6	9	6	
(a)	This school is safe.	61%	33%	2%	2%	2%	381
	I am aware of the Standard	169	119	31	11	46	
(b)	Response Protocol (SRP) at this school.	45%	32%	8%	3%	12%	376
	Dissipling is optorood fairly for	159	135	9	11	65	
(c)	Discipline is enforced fairly for all students at this school.	42%	36%	2%	3%	17%	379
	Staff members treat students	198	154	8	7	13	
(d)	with respect.	52%	41%	2%	2%	3%	380
	My student is not bullied at	163	159	22	11	24	
e)	school.	43%	42%	6%	3%	6%	379
	Bullying is not tolerated.	203	119	15	12	31	
(f)		53%	31%	4%	3%	8%	380
	This school is free of	220	113	3	7	38	
(g)	weapons.	58%	30%	1%	2%	10%	381
	Alcobal and/or drug use is not	231	96	3	12	39	
(h)	Alcohol and/or drug use is not a problem at this school.	61%	25%	1%	3%	10%	381
	Vaping is not a problem at	226	95	3	11	46	
(i)	this school.	59%	25%	1%	3%	12%	381
	All school staff members are	209	118	4	6	44	
(j)	awara of the safety and	55%	31%	1%	2%	12%	381
	All students are aware of the	199	140	4	6	32	
(k)	safety and security procedures.	52%	37%	1%	2%	8%	381



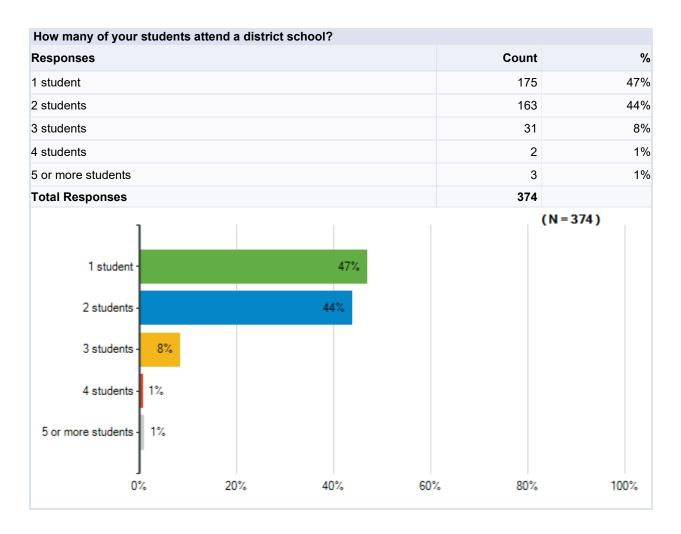
		Strongly Agree	Agree	Disagree	Strongly Disagree	Don't Know	Total Responses
		247	120	6	7	1	
a)	My student's school is clean.	65%	31%	2%	2%	0%	381
	My student has the resources	230	132	6	7	5	
b)	needed for classes.	61%	35%	2%	2%	1%	380
	My student's school is well- maintained, with working air	246	118	8	6	3	
c)	conditioning and heat, adequate lighting, and well- kept grounds.	65%	31%	2%	2%	1%	381
	Му	student's sch	ool is clean	651	6	31% (N=381)
	My student has the resou	irces needed	for classes	61%		35% (N=380)
	My student's school is well- air conditioning and he	at, adequate		657	6	31%	N=381)
			- [
			0%	20%	40% 60%	80% 100%	

Culture and ClimateThinking about Hubenak Elementary , how strongly do you agree or disagree with each of the following statements?

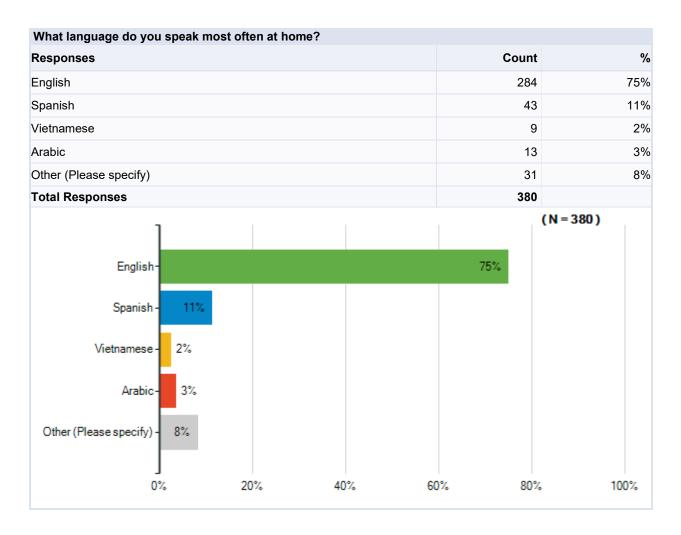
Culture and ClimateThinking about Hubenak Elementary , how strongly do you agree or disagree with each of the following statements?

		Strongly Agree	Agree	Disagree	Strongly Disagree	Don't Know	Total Responses
	School leaders and staff at my student's school are	241	125	1	10	4	
(a)	welcoming to families of all cultures.	63%	33%	0%	3%	1%	381
	School leaders and staff at my student's school are	229	129	2	10	11	
(b)	welcoming to families of all economic backgrounds.	60%	34%	1%	3%	3%	381
	School leaders and staff at my student's school are	230	132	4	10	4	
(c)	welcoming to families of all races/ethnicities.	61%	35%	1%	3%	1%	380
	School leaders and staff at my student's school are	230	130	0	10	10	
(d)	welcoming to families of all religions.	61%	34%	0%	3%	3%	380
	School leaders and staff at my student's school are	219	119	1	10	32	
(e)	welcoming to families who speak languages other than English.	57%	31%	0%	3%	8%	381
	School leaders and staff a welcoming	t my student's to families of a	school are _ Il cultures.	63%		33%	N=381)
	School leaders and staff a welcoming	t my student's to families of a	school are _ Il cultures.	63%		33%	N=381)
	School leaders and staff a welcoming to families of a			60%		34% (N=381)
	School leaders and staff a welcoming to famili	at my student's es of all races/e	school are ethnicities.	61%		35%	N=380)
	School leaders and staff a welcoming	t my student's to families of al	school are I religions.	61%		34%	N=380)
	School leaders and staff a welcoming to families who sp	at my student's : eak languages	school are other than - English.	57%	3	1% 8% (N=381)
) 0%	20% 40	0% 60%	80% 100%	
	Strongly Agree	Agree	Disagree	Strong	y Disagree	Don't Know	v

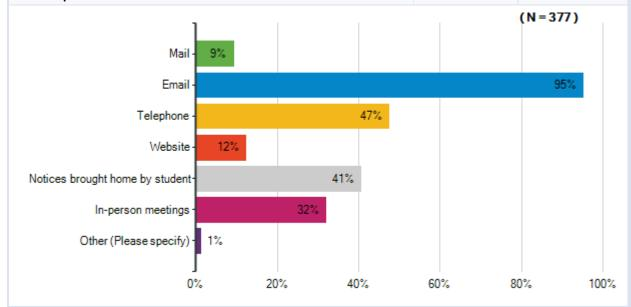
Responses	Count	%
Pre-Kindergarten	26	7%
Kindergarten	75	20%
Grade 1	67	18%
Grade 2	69	18%
Grade 3	53	14%
Grade 4	58	16%
Grade 5	26	7%
Grade 6	0	0%
Grade 7	0	0%
Grade 8	0	0%
Grade 9	0	0%
Grade 10	0	0%
Grade 11	0	0%
Grade 12	0	0%
Total Responses	374	
2	(N=374)
Pre-Kindergarten - 7% Kindergarten - 20% Grade 1 - 18% Grade 2 - 18% Grade 3 - 14% Grade 3 - 14% Grade 5 - 7% Grade 5 - 7% Grade 6 - 0% Grade 7 - 0% Grade 8 - 0% Grade 9 - 0% Grade 10 - 0% Grade 11 - 0% Grade 12 - 0%		
Grade 12-0%		



 Does vour student recei	ve any of the following services at this	school?		
		Yes	No	Total Response
		36	328	
(a) Special Education		10%	90%	364
		67	297	
b) English Language Lea	rner	18%	82%	364
		56	306	
(c) Gifted Education		15%	85%	362
		42	324	
(d) Disability Accommoda	tions (504 Plan)	11%	89%	366
	Special Education-10%	90%		(N=364)
	Special Education-10%	90%		(N=364)
	English Language Learner - 18%	82%		(N=364)
	Gifted Education - 15%	85%		(N=362)
Disa	bility Accommodations (504 Plan) - 11%	89%		(N=366)
	J 0% 20%	60% G0%	80% 1	00%
	Yes No			



What are the best ways for the school to communicate with you about	ut your student's edu	ucation?
Responses	Count	%
Mail	35	9%
Email	358	95%
Telephone	179	47%
Website	46	12%
Notices brought home by student	153	41%
In-person meetings	120	32%
Other (Please specify)	5	1%
Total Unique Responses	377	
Total Responses	896	



Note: Multiple answers per participant possible. Percentages added may exceed 100 since a participant may select more than one answer for this question.

Responses		Count	%
Email		316	84%
District All-Call system (Skylert)		5	1%
District website		6	2%
Facebook		6	2%
Twitter		0	0%
Notice brought home by student		15	4%
From another parent		6	2%
From a District employee		13	3%
Local news media (TV, radio, newspaper, website)		0	0%
Other (Please specify)		11	3%
Total Responses		378	
		(N=3	78)
Email -		84%	
District All-Call system (Skylert) - 1%			
District website - 2%			
Facebook- 2%			
Twitter- 0%			
Notice brought home by student-			
From another parent - 2%			
From a District employee-3%			
Local news media (TV, radio, newspaper, website) - 0%			
Other (Please specify) - 3%			
0% 20%	40% 60%	% 80%	100%